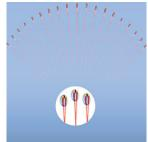
MF58 MF51



PRECISION GLASS ENCAPSULATED NTC THERMISTORS (MF58 & MF51)





MF58



Glass Shell Precision NTC Thermistors

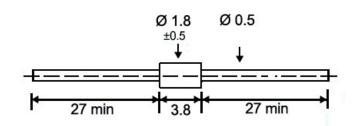
The MF58 is a NTC thermistor which is manufactured using a combination of ceramic and semiconductor techniques. It is equipped with tinned axial leads and then wrapped with purified glass.

Applications

Temperature compensation and detection for:

- Household appliances (air conditioners, micrwave ovens, electric fans, electric heaters etc.)
- Office equipment (copiers, printers etc.)
- Industrial, medical, environmental, weather and food processing equipment
- · Liquid level detection and flow rate measurement
- Mobile phone battery
- Apparatus coils, integrated circuits, quartz crystal oscillators and thermocouples.

Dimensions (mm)



Features =

- · Good stability and repeatability
- · High reliability
- Wide range of resistance: $0.1\sim1000$ K Ω
- Tight tolerance on resistance and Beta values
- Usable in high-temperature and high-moisture environments
- · Small, light, strong package,
- Suitable for automatic insertion on thru-hole PCBs
- Rapid response
- · High sensitivity

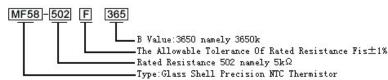
Main Techno-Parameter

- Zero power resistance range (R25): 0.1~1000KΩ
- Available tolerances of R25:

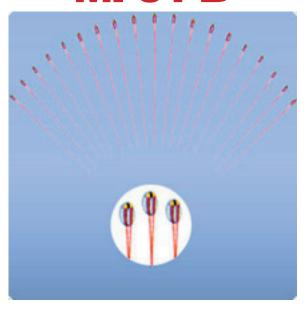
F=±1% G=±2% H=±3% J=±5% K=±10%

- B value (B25/50°C) range: 3100~4500K
- Available tolerances of B value: ±0.5%, ±1%, ±2%
- Dissipation factor: ≥2mW/°C (In Still Air)
- Thermal time constant: ≤20S (In Still Air)
- Operating temperature range: -55°C ~ +200°C
- Rated Power: ≤50mW

Specifications



MF51-B



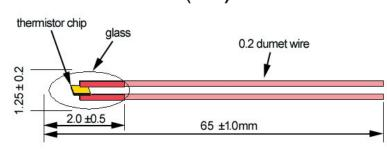
Precision Glass Encapsulated NTC Thermistor for Temperature Measurement

The MF51 NTC thermistor is a small chip thermistor encased in glass with bare radial copper leads. The chip is made from a new material using new techniques which provide benefits such as high precision, fast response, reliable stability, no aging effect and improved moisture resistance.

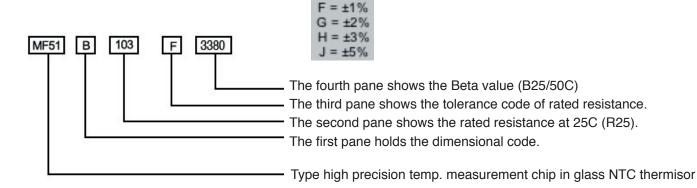
Applications

It can be used in applications such as refrigeration, HVAC, heating equipment, electronic thermostats, liquid level sensing, automotive electronics, electronic dashboards, etc.

Dimensions (mm)



Specifications



Note: Specifications can change without notice.

MF51 Continued >



MF51-B Physical Characteristics

Model	Dissi. Coef (mW/°C)	Thermal Time Constant (S)	
	In still air	In still air	
MF51-B	≥ 1.0	≤ 12	

Model	Rated Resistance R25		B Value (25/50°C)		Operating Temp.
iviodei	ΚΩ	Tolerance	К	Tolerance	(°C)
MF51B3380	2 - 10	± 1% ± 2% ± 3% ± 5%	3380	* ± 2% ± 3%	-50°C-260°C
MF51B3950	10 - 50		3950		
MF51B3950	50 -100		3950		
MF51B4150	100 - 350		4150		

^{*} If the tolerance of R25 is $\pm 1\%$, the tolerance of B25/50 = $\pm 1\%$. If the tolerance of R25 is $\pm 2\%$ or greater, the tolerance of B25/50 = $\pm 2\%$.



8415 Mountain Sights Avenue • Montreal (Quebec), H4P 2B8, Canada **Tel**: (514) 739-3274 • 1-800-561-7207 • **Fax**: (514) 739-2902 • **E-mail**: sales@cantherm.com

Website: www.cantherm.com | Division of Microtherm

2011/Jan MF51/MF58